## **SPECIFICATIONS**

#### **GENERAL**

: 12 V DC ±10%, max. 1.1 A (main unit) Power supply 16 W Max. (with supplied AC adapter)

• Operating temperature range  $: 0^{\circ}C \text{ to } +40^{\circ}C; 32^{\circ}F \text{ to } +104^{\circ}F$ 

 Operating humidity : 5% to 95% RH • Dimensions (W×H×D) 232×38×168 mm; (Projections are not included) 9.13×1.5×6.61 in Weight (main unit only) : 800 g; 1.76 lb (approx.)

• Regulatory compliance : FCC (Part 15 Class B/Part 68), TIA 868-B

ICES-003, ICCS-03 CE Mark, ETSI ES 203 021, ETSI EG 201 121 (Advisory Note)

: Standard A receptacle ×2

#### INTERFACE

• LAN/WAN : RJ-45 connectors ×2 10BASE-T/100BASE-TX : RJ-11 connector ×1 Telephone set • Telephone line : RJ-11 connectors ×2 : Quick connectors ×2 Transceiver/repeater • External equipment : Quick connectors ×2

All stated specifications are subject to change without notice or obligation.

# **REAR PANEL VIEW** rnal equipment connectors (EXT1/EXT2) GND (Transceivers can also be connected) DC input (12 V)

**Supplied accessories:** (May differ according to version)

- AC adapter, BC-207S Ferrite core
- Quick connectors (Spare) Virtual serial port software CD

## **OPTIONS**

• USB



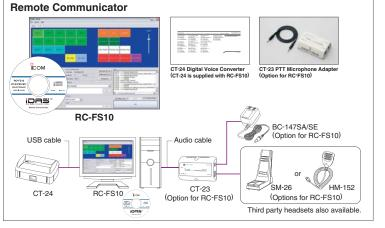
OPC-2274: 5 m (16.4 ft) cable for the IC-FR5000/FR6000 series repeater. D-SUB 25-pin connector. OPC-2275: 5 m (16.4 ft) cable for a mobile transceiver. RJ-45 modular plug connector with speaker plug. OPC-2273: 5 m (16.4 ft) cable for the IC-M604A VHF marine transceiver. Waterproof 8-pin connector OPC-2276: 5 m (16.4 ft) cable for the HM-152 or SM-26 microphone and external speake



Provides 12 V DC, 3.5 A output. Same as supplied.



Converts analog audio and G.711 $\mu$ IP phone codec to the AMBE+2Th codec. Required for connection with IDAS™ multi-site trunking /conventional.





The SR-VPN1 VPN router builds VPN tunnels with easy configuration and assists in the Radio over IP communication. Supports IPv4 multicast routing for VE-PG3.

Icom, Icom Inc. and the Icom Iogo are registered trademarks of Icom Incorporated (Japan) in Japan, the United States, the United Kingdom, Germany, France, Spain, Russia, Australia, New Zealand and/or other countries. IDAS and IDAS logo are trademarks of Icom Incorporated. NXDN is a trademark of Icom Incorporated and JVC KENWOOD Corporation. dPMR is a trademark of the dPMR

MoU Association. AMBE+2 is a trademark and property of Digital Voice Systems, Inc. All other trademarks are the properties of their respective holders. Count on us!

# Icom America Inc.

12421 Willows Road NE, Kirkland, WA 98034, U.S.A Phone: +1 (425) 454-8155 Fax: +1 (425) 454-1509 E-mail: sales@icomamerica.com URL: http://www.icomamerica.com

#### Icom Canada

Glenwood Centre #150-6165 Highway 17A, Delta, B.C., V4K 5B8, Canada Phone: +1 (604) 952-4266 Fax: +1 (604) 952-0090

#### Icom Brazil

Rua Itororó, 444 Padre Eustáquio Belo Horizonte MG, CEP: 30720-450, Brazil Phone: +55 (31) 3582 8847 Fax: +55 (31) 3582 8987

## Icom (Europe) GmbH

Communication Equipment
Auf der Krautweide 24
65812 Bad Soden am Taunus, Gern
Phone: +49 (6196) 76685-0
Fax: +49 (6196) 76685-50
Fax: http://www.icomeurope.com
URL: http://www.icomeurope.com

#### Icom Spain S.L.

Ctra. Rubi, No. 88 "Edificio Can Castanye Bajos A 08174, Sant Cugat del Valles, Barcelona, Spain Phone: +34 (93) 590 26 70 Fax: +34 (93) 589 04 46

### Icom (UK) Ltd.

Blacksole House, Altira Park, Herne Bay, Kent, CT6 6GZ, U.K. Phone: +44 (0) 1227 741741 Fax: +44 (0) 1227 741742 E-mail: info@icomuk.co.uk URL: http://www.icomuk.co.uk

#### Icom France s.a.s.

ICOM Inc. 1-1-32, Kamiminami, Hirano-Ku, Osaka 547-0003, Japan Phone: +81 (06) 6793 5302 Fax: +81 (06) 6793 0013 www.icom.co.jp/world

Zac de la Plaine, 1 Rue Brindejonc des Moulinais, BP 45804, 31505 Toulouse Cedex 5, France Phone: 433 (5) 61 36 03 03 Fax: +33 (5) 61 36 03 00

## Icom (Australia) Pty. Ltd.

Unit 1 / 103 Garden Road, Clayton, VIC 3168 Australia Phone: +61 (03) 9549 7500 Fax: +61 (03) 9549 7505 E-mail: sales@icom.net.au URL: http://www.icom.net.au

## Asia Icom Inc.

6F No. 68, Sec. 1 Cheng-Teh Road, Taipei, Taiwan, R.O.C. Phone: +886 (02) 2559 1899 Fax: +886 (02) 2559 1874 E-mail: sales@asia-icom.com URL: http://www.asia-icom.com

### Shanghai Icom Ltd.

No.101, Building 9, Caifuxingyuan Park, No.188 Maoting Road, Chedun Town, Songjiang District, Shanghai, 201611, China Phone: +86 (021) 6152 2768 Fax: +86 (021) 5765 9987

Your local distributor/dealer:

A4 13GS010C\* © 2013–2017 Icom Inc.

# VE-PG3



# **©** Converter Mode

- Interconnect between IP phone, analog phone and radio networks
- · Phone calls can be initiated by radio users

# Bridge Mode

- Site-to-site radio communication over an IP network
- Site-to-multisite radio communication
- · Cross band, cross category (VHF/UHF land mobile, marine VHF and air band) connection

# **Common Features**

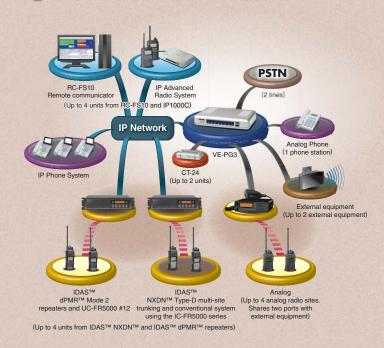
- Interconnect between IDAS™ NXDN™, IDAS™ dPMR™ Mode 2 and IP Advanced Radio System
- Optional RC-FS10 software for virtual PC dispatch station
- Public address, siren, warning light and external equipment connection
- Serial pass-through function between PC and external equipment





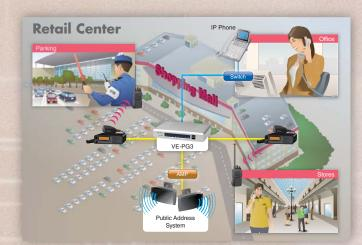
VE-PG3

# Converter Mode



## **Converter Mode**

The VE-PG3 has built-in RoIP, SIP gateway, IP router and IP PBX functions all in one box. As shown in the above figure, the VE-PG3 integrates digital/analog radio sites into SIP and analog phone systems and interconnects calls between the connected users. The CT-24 digital voice converter converts analog audio and G.711 $\mu$  IP phone codec to the AMBE+2 $^{\text{TM}}$  codec for the IDAS $^{\text{TM}}$  radio system. The CT-24 is required to connect an IDAS $^{\text{TM}}$  radio site with other system users.



# **Telephone Interconnect**

A radio user (both IDAS™ and analog\* radio user) can initiate phone calls using DTMF code and can connect to other users via an IP phone or PSTN line. Phone users can make individual calling and group calling to the IDAS™ radio site. In the analog radio site, called users are subject to the fixed calling configuration of the connected radio.
\*Limited to radios with DTMF encoder/decoder capability.

# Remote Communicator Software, RC-FS10 (Common to converter and bridge mode)

The optional RC-FS10 remote communicator creates an IP-based virtual radio on a PC and works as simple dispatch station. The RC-FS10 can be used with an IDASTM radio system and analog radio system via the VE-PG3.



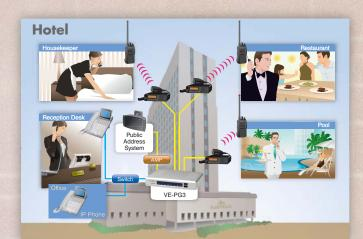
# External Equipment Connection (Common to converter and bridge mode)

The VE-PG3 has two external equipment connectors for audio input/output and other switching. Public address system, siren, warning light and other external equipment can be connected to the VE-PG3.



# Serial Pass-through Function (Common to converter and bridge mode)

The serial pass-through function allows you to remotely control connected equipment from an PC via RS-232C interface. The virtual serial port software is supplied with the VE-PG3.



# **Versatile Radio Over IP Gateway**

The VE-PG3 is designed to enhance the communication coverage of a radio network and the convenience of radio usage by leveraging IP networking technology with ease of implementation.

The VE-PG3 has two modes; converter mode and bridge mode. The converter mode converts radio audio into VoIP/analog phone calls and allows interconnection between connected equipment.

The bridge mode connects two or more radio sites over an IP network and received radio audio is bridged to opposing radio sites of the network. The bridge mode can connect dispersed radio sites over the network and can provide cross band, cross category communication.

# Bridge Mode



# **Bridge Mode**

The bridge mode bridges between radio sites over an IP network. The above figure is an example of bridge mode configuration, the Site A radio user can talk to the Site B radio user.

## **Site-to-multisite Radio Communication**

When the IP network system is compatible with IP multicast routing, three or more VE-PG3s can be connected in the bridge mode and provide site-to-multisite radio communication. As shown in the figure below, the Site A radio users can talk to the Site B and Site C users simultaneously.





## **Mixing Function**

The mixing function mixes the bridged audio to the other bridges. It can provide site-to-multisite type communication even on a network which does not support IP multicast routing.

# **Cross Band/Cross Category Connection\***

Cross band/cross category connection is possible between VHF/UHF land mobile, marine VHF and air band frequencies. Optional audio connection cables allow you to connect a transceiver or repeater easily. In addition, the SM-26 or HM-152 can be connected directly to the VE-PG3 via the optional OPC-2276 connection cable.

\* Cross band/cross category operation may be prohibited in some countries. Please confirm legal requirements in your country before installation.



# Other Features

## (Common to bridge and converter mode)

- Web-based configuration
- IP router function: PPPoE/IPv6 bridge, NAT, Dynamic DNS, VPN pass through, IP filter, SNMP and SYSLOG
- USB flash drive connection for firmware update and data backup and restore

